

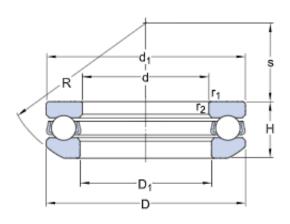
# 53202 Thrust ball bearings, single direction

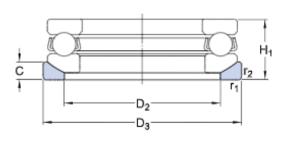
## Thrust ball bearings, single direction

Bearing data Tolerances, table 1 Bearing interfaces
Seat tolerances for standard conditions,

Tolerances and resultant fit

## Technical specification





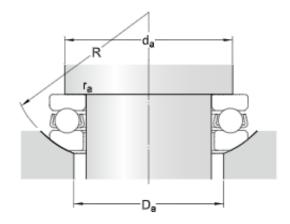
#### **DIMENSIONS**

d	15 mm	Bore diameter
D	32 mm Outside diamete	
Н	13.3 mm	Height
H <sub>1</sub>	15 mm	Height bearing including seat washer
$d_1$	≈ 32 mm	Outside diameter shaft washer
$D_1$	≈ 17 mm	Inner diameter housing washer
$D_2$	24 mm	Inner diameter sphered seat washer
D3	35 Outside diameter sphered housing washer	
С	4 mm	Height sphered housing washer
R	28 mm	Radius sphered housing washer
S	12 mm Centre height housing washer sphere	
r <sub>1.2</sub>	min. 0.6 mm	Chamfer dimension washer

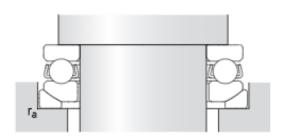
ABUTMENT DIMENSIONS







d <sub>a</sub> min. 25 mm	Abutment diameter shaft
D <sub>c</sub> max. 24 mm	Abutment diameter housing
r <sub>a</sub> max. 0.6 mm	Fillet radius



#### CALCULATION DATA

С	15.9 kN	Basic dynamic load rating
$C_0$	25 kN	Basic static load rating
$P_{u}$	0.915 kN	Fatigue load limit
	7 000 r/min	Reference speed
	10 000 r/min	Limiting speed
А	0.004	Minimum load factor

#### MASS

0.063 kg	Mass bearing (including seat washer where applicable)
----------	---

### ASSOCIATED PRODUCTS

